X-U General Purpose Nails for Concrete and Steel

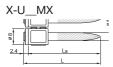
N

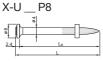
C

Ζ

Product data

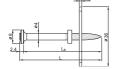
Dimensions





X-U P8 S15

X-U __ P8 S36









General information

laterial specifications	
Carbon steel shank:	HRC 58
	HRC 59 (X-U 15)
Zinc coating:	5–13 µm

Fastening tools

See fastener selection

Approvals

ICC ESR-2269 (USA)

DIBt Z-14.4-517 (Germany)

Note: technical data presented in these approvals and design guidelines reflect specific local conditions and may differ from those published in this handbook.

Applications

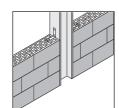
Examples



System formwork



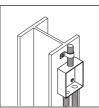
Conventional formwork



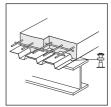
Wall-tie to steel and concrete



Tagging lables



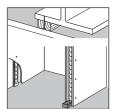
Mechanical and electrical fixtures



Tacking of metal decks



Drywall track to concrete and steel



Sill plates / 2x4 wood to concrete and steel

The intended use for safety relevant and permanent applications only comprises fastenings which are not directly exposed to external weather conditions or moist atmospheres.

Fastenings to concrete

Recommended loads





Loads depending on embedment depth h_{ET} : $N_{rec} = V_{rec} = 0.4 \text{ kN}$ for $h_{ET} \ge 27 \text{ mm}$ $N_{rec} = V_{rec} = 0.3 \text{ kN}$ for $h_{ET} \ge 22 \text{ mm}$ $N_{rec} = V_{rec} = 0.2 \text{ kN}$ for $h_{ET} \ge 18 \text{ mm}$ $N_{rec} = V_{rec} = 0.1 \text{ kN}$ for $h_{ET} \ge 14 \text{ mm}$

Design conditions:

- For safety relevant fastenings sufficient redundancy of the entire system is required: Minimum 5 fastenings per fastened unit.
- All visible failures must be replaced.
- Valid for concrete with strength of $f_{cc} \le 45 \text{ N/mm}^2$.
- Valid for predominantly static loading.
- Failure of the fastened material is not considered in recommended loads
- To limit penetration of nail and to increase pull-over load, use nails with washers.

Test data (Examples)

Important note: test data are for information only and cannot be used for design. These data are examples and do not represent the whole range of applications and load cases. Design data for Hilti standard nails in concrete are based on a specific statistical evaluation method taking into consideration high variation coefficients. The evaluation procedure is described in the **Direct Fastening Principles and Technique** section of this manual. For more detailed information please contact Hilti.

Pull-out loads

	Mean ultimate	Variation coefficient	Embedment depth	Concrete strength
Nails	N _{u,m} [kN]	[%]	h _{ET} [mm]	f _{cc} [Ň/mm²]
X-U 22	3.18	37.8	20.1	54.7
X-U 27	4.04	35.4	24.5	30.9



Application requirements

Thickness of base material

Concrete:

h_{min} = 80 mm

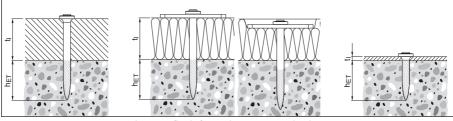
Thickness of fastened material

Wood:

t_l = 15–57 mm

Fastener selection and system recommendation

Fastening to concrete



In case flush fastenings are required:

L_S = h_{ET} + t_l – 5 [mm]

Edge distance



Edge distance: $c \ge 70 \text{ mm}$

Cartridge recommendation

Tool energy adjustment by setting tests on site

 Fastening to concrete:
 6.8/11M yellow cartridge
 on green/ fresh and standard concrete

 6.8/11M red cartridge
 on precast, old and hard concrete

Fastenings to steel

Recommended loads

Fastening of steel sheets and other steel parts with X-U 16 and X-U 19

Recommended loads t _i [mm]	X-U_P8/MX N_{rec} [kN]	X-U_S12 N _{rec} [kN]	V _{rec} [kN]
0.75	1.0	1.4	1.2
1.00	1.2	1.8	1.8
1.25	1.5	2.2	2.6
≥ 2.00	2.0	2.2	2.6

Tacking of steel sheets with X-U 15

according to ECCS-recommendation N73, "Good Construction Practice for Composite Slabs Recommended loads

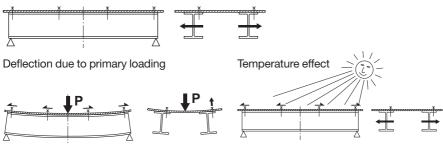
t _i [mm]	N _{rec} [kN]	V _{rec} [kN]
0.75–1.25	0.6	0.8

Design conditions:

- Recommended working loads valid for steel sheet with minimum tensile strength \ge 360 N/mm².
- For intermediate sheet thicknesses, use recommended load for next smaller thickness.
- In case of a design based on the characteristic resistance, recommended values have to be multiplied by two: => $N_{Rk} = N_{rec} \cdot 2.0$ $V_{Rk} = V_{rec} \cdot 2.0$
- For X-U 16 S12: base material thickness $t_{II,min}$ = 8 mm for t_I ≥ 1.5 mm and $t_{II,min}$ = 6 mm for t_I ≤ 1.25 mm
- Other fastened parts: clips, brackets, etc.
- Redundancy (multiple fastening) must be provided.
- Valid for predominantly static loading

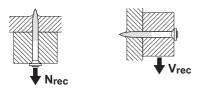
Forces of constraint

When fastening large pieces of steel, the possibility of shear loadings from forces of constraint should be considered. Avoid exceeding V_{rec} for the fastener shank!





Fastenings of wood to steel



 $N_{rec} = 0.3 \text{ kN}$ $V_{rec} = 0.6 \text{ kN}$

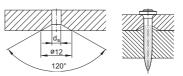
Design conditions:

- For safety-relevant fastenings sufficient redundancy of the entire system is required.
- In case soft material is fastened, its strength determines the loads.
- To limit penetration of nail and to increase pull-over load, use nails with washers.
- Observance of edge distance and fastener spacing in compliance with recognized standards, e.g. DIN 1052.
- With respect to details of fastening wood, chipboard or OSB members to steel base material, it is refered to the German approval DIBt Z-14.4-517.

Thickness of fastened material
Steel:
$t_l \leq 3 mm$ (fastened material not pre-drilled)
$t_l \leq 6 mm$ (fastened material pre-drilled)
Wood:
t _l = 15–57 mm

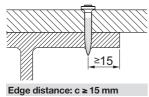
Condition for thick fastened steel parts (t_l > 3 mm)

If a gap between the fastened part and the base material is unacceptable, the fastened part needs to be prepared with drilled holes.



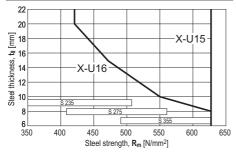
Edge distance

Rolled shapes:

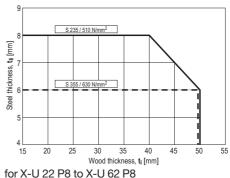


Application limits

Fastening to steel



X-U 16 P8, X-U 15 P8TH: For steel sheeting with 0.75 mm $\leq t_{I} \leq$ 1.25 mm sheets

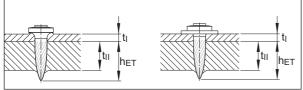


Fastener selection and system recommendation

Fastening to steel

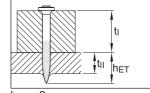
Required nail shank length: $L_S = h_{ET} + t_I [mm]$

Fastening steel to steel



Recommendation: $h_{ET} = 12 \pm 2 \text{ mm}$

Fastening wood to steel



h_{ET} ≥ 8 mm

Cartridge recommendation

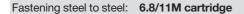
Tool energy adjustment by setting tests on site

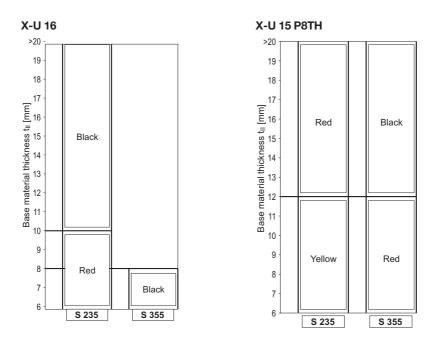
Fastening wood to steel:	6.8/11M green or yellow cartridge
	on steel thickness t _{II} < 6 mm
	6.8/11M yellow, red or black cartridge
	on steel thickness $t_{ } \ge 6 \text{ mm}$

2.52

Fastening of steel sheets and steel parts to steel Fastening of wood and soft material to steel

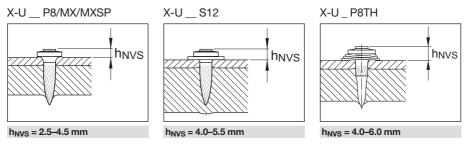






Fastening quality assurance

Fastening inspection Fastening to steel



Fastener program

Fastener program			Standard tools								ools	
			DX 460 MX	DX 460 F8	DX 36	DX E72	DX 351 MX	DX 351 F8	DX 35	DX 462 F8	X 460 F8S12 X 462 F8S12	Key applications
		L _S [mm]	_									
X-U 16 MX	237344	16					-					Sheet metal on steel
X-U 19 MX	237345	19					-					Sheet metal on steel
X-U 22 MX	237346	22					-					Sheet metal on concrete
X-U 27 MX	237347	27					-					Sheet metal on concrete
X-U 32 MX	237348	32										Wood on concrete/steel
X-U 37 MX	237349	37	•									Wood on concrete/steel
X-U 42 MX	237350	42										Wood on concrete/steel
X-U 47 MX	237351	47										Wood on concrete/steel
X-U 52 MX	237352	52										Wood on concrete/steel
X-U 57 MX	237353	57										Wood on concrete/steel
X-U 62 MX	237354	62										Wood on concrete/steel
X-U 72 MX	237356	72										Wood on concrete/steel
X-U 16 P8	237330	16										Sheet metal on steel
X-U 19 P8	237331	19										Sheet metal on steel
X-U 22 P8	237332	22										Sheet metal on concrete
X-U 27 P8	237333	27										Sheet metal on concrete
X-U 32 P8	237334	32										Wood on concrete/steel
X-U 37 P8	237335	37										Wood on concrete/steel
X-U 42 P8	237336	42										Wood on concrete/steel
X-U 47 P8	237337	47										Wood on concrete/steel
X-U 52 P8	237338	52										Wood on concrete/steel
X-U 57 P8	237339	57										Wood on concrete/steel
X-U 62 P8	237340	62										Wood on concrete/steel
X-U 72 P8	237342	72										Wood on concrete/steel
X-U 16 P8TH	237329	16										Sheet metal on steel, *)
X-U 19 P8TH	385781	19										Sheet metal on steel, *)
X-U 27 P8TH	385782	27										Sheet metal on concrete, *)
X-U 15 MXSP	383466	16										Sheet metal on steel
X-U 15 P8TH	237328	16										Sheet metal on steel
												*) firm hold down

8/2011

			Standard tools						Special tools			
Fastener	ltem no.	Ls [mm]	DX 460 MX	DX 460 F8	DX 36	DX E72	DX 351 MX	DX 351 F8	DX 35		DX 460 F8S12 / DX 462 F8S12	Key applications
X-U 27 P8S15	237371	27										High pull-over strength
X-U 32 P8S15	237372	32										High pull-over strength
X-U 32 P8S36	237374	32										Soft material on concr./steel
X-U 52 P8S36	237376	52										Soft material on concr./steel
X-U 72 P8S36	237379	72										Soft material on concr./steel
X-U 16 S12	237357	16										High pull-over strength
X-U 19 S12	237358	19										High pull-over strength
X-U 22 S12	237359	22										High pull-over strength
X-U 27 S12	237360	27										High pull-over strength
X-U 32 S12	237361	32										High pull-over strength
= Recommended												

= Feasible